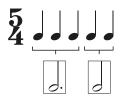
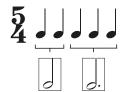
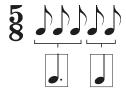
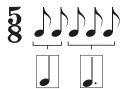
Time Signatures 8. Irregular Time Groupings

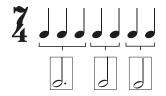
1) Finish each diagram to show the strong beats for each irregular time signature.

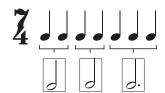


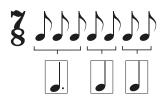


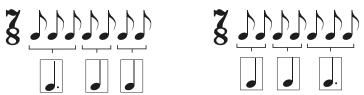


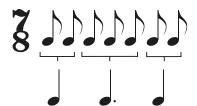








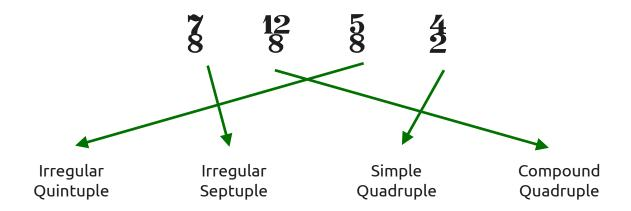




The dotted beat cannot be in the middle of the bar.



3) Match each time signature to its name.



4) Label the strong beats. The first bar has been completed for you.







