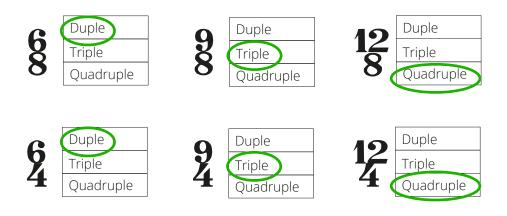
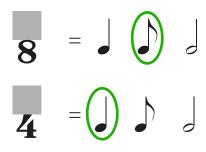
Time Signatures 3. Compound Time Signatures


1) Circle the correct name for each time signature.



2) Circle the correct note to show what these bottom numbers mean.




3) Complete the bars by writing in the correct notes.

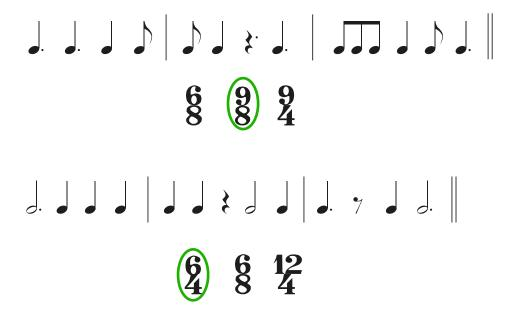





4) Add in bar lines to complete the music.



5) Circle the time signature that matches the music.



6) Complete the bars by writing in the correct rests.





7) Mark the strong beats using a *.

§ *

