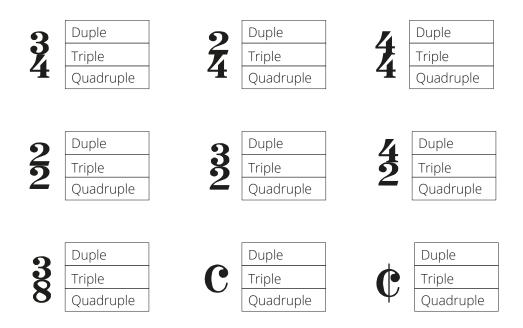
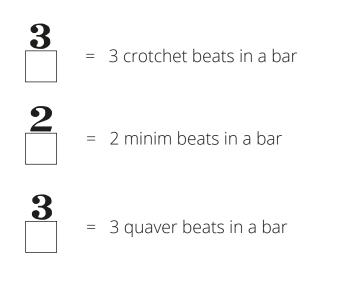
Time Signatures 2. Simple Time Signatures

1) Circle the correct name for each time signature.



2) Write in the bottom note to complete each time signature.




3) Write the correct time signature in each box.







4) Circle the note that matches each bottom number of the time signature.



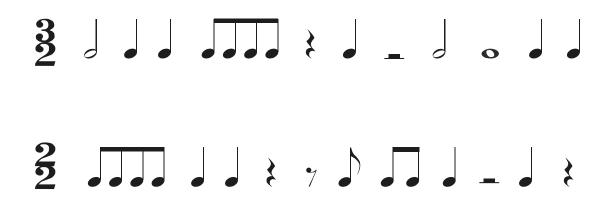
5) Write in the correct note to complete each bar.



6) Write in the correct rest to complete the bar.



7) Add in bar lines.



8) Circle the time signature that matches the music.

